

Kaon pair production close to threshold

P. Winter ^a, M. Wolke ^a, H.-H. Adam ^b, A. Budzanowski ^c,
 R. Czyżykiewicz ^d, D. Grzonka ^a, M. Janusz ^d, L. Jarczyk ^d,
 B. Kamys ^d, A. Khoukaz ^b, K. Kilian ^a, P. Klaja ^d, P. Moskal ^{a,d},
 W. Oelert ^a, C. Piskor-Ignatowicz ^d, J. Przerwa ^d, J. Ritman ^a,
 T. Rożek ^{a,e}, T. Sefzick ^a, M. Siemaszko ^e, J. Smyrski ^d,
 A. Täschner ^b, P. Wüstner ^f, Z. Zhang ^a, W. Zipper ^e

^a*Institut für Kernphysik, Forschungszentrum Jülich, D-52425 Jülich, Germany*

^b*Institut für Kernphysik, Westfälische Wilhelms-Universität, D-48149 Münster,
Germany*

^c*Institute of Nuclear Physics, PL-31-342 Cracow, Poland*

^d*Institute of Physics, Jagellonian University, PL-30-059 Cracow, Poland*

^e*Institute of Physics, University of Silesia, PL-40-007 Katowice, Poland*

^f*Zentrallabor für Elektronik, Forschungszentrum Jülich, D-52425 Jülich, Germany*

Abstract

The total cross section of the reaction $pp \rightarrow ppK^+K^-$ has been measured at excess energies $Q = 10$ MeV and 28 MeV with the magnetic spectrometer COSY-11. The new data show a significant enhancement of the total cross section compared to pure phase space expectations or calculations within a one boson exchange model. In addition, we present invariant mass spectra of two particle subsystems. While the K^+K^- system is rather constant for different invariant masses, there is an

enhancement in the pK^- system towards lower masses which could at least be partially connected to the influence of the $\Lambda(1405)$ resonance..

Key words: kaon, antikaon, strangeness, near threshold meson production

PACS: 13.60.Hb, 13.60.Le, 13.75.-n, 25.40.Ve

1 Introduction

The strength of the kaon-antikaon interaction appears to be very essential with respect to different physics topics. It is an important parameter in the ongoing discussion on the nature of the scalar resonances a_0 and f_0 in the mass range of $\sim 1 \text{ GeV}/c^2$. Besides the interpretation as a $q\bar{q}$ meson [1], these resonances were also proposed to be $qq\bar{q}\bar{q}$ states [2], $K\bar{K}$ molecules [3,4], hybrid $q\bar{q}$ /meson-meson systems [5] or even quark-less gluonic hadrons [6]. Especially for the formation of a molecule, the strength of the $K\bar{K}$ interaction is a crucial quantity and it can be probed in the $K\bar{K}$ production close to threshold [7].

Due to the unavailability of kaon targets for the analysis of $K\bar{K}$ scattering, the kaon pair production in multi particle exit channels like $pp \rightarrow ppK^+K^-$ is the only possibility to study this interaction by selecting the appropriate kinematic region of the phase space distribution. Besides the $K\bar{K}$ subsystem, information about the KN system is of equal importance especially in view of the actual discussion on the structure of the excited hyperon $\Lambda(1405)$ which is considered as a 3 quark system or a KN molecular state [8]. Up to now the scattering length a_{K^-p} has been mainly determined on kaonic hydrogen. But the situation is not yet clarified since first, the results of former measurements

Email address: winter@npl.uiuc.edu (P. Winter).

[9,10,11,12] and preliminary results at DEAR [13,14] are in disagreement and second, it has been shown that contrary to pionic hydrogen, the isospin violating correction cannot be neglected in the kaonic case [15]. Due to these still open questions and the fact that the analysis of former KN data (cf. figure 22 in [12] and references therein) have a rather large variation, new low energy pK^- scattering data can provide an independent contribution to this important issue.

Furthermore, a precise knowledge of the K^\pm cross sections and a good understanding of the kaon and antikaon interaction with the nucleon is an essential ingredient for calculations of medium effects [16] being related to open questions of astrophysics [17]. This is because in dense matter processes there are secondary production mechanisms on hyperons such as $\pi Y \rightarrow K^- N$ making it necessary to understand the production above threshold [18].

While the database on the elementary K^+ creation covers a wide energy range [19,20,21,22,23,24], low energy data on the K^- production are less available [25,26,27]. In the near threshold regime, the excitation function might show a significant difference compared to the expectation of a pure phase space because final state interaction effects are predominant at low relative energies of the outgoing particles [28].

Due to the mentioned aspects together with the tendency becoming apparent that the available data seem to lie above theoretical expectations, we performed two new measurements of the total cross section of the reaction $pp \rightarrow ppK^+K^-$ at excess energies of $Q = 10$ MeV and 28 MeV [29] in order to further study this enhancement and its strength. In the next section, we describe the experimental technique followed by the presentation of the results.

2 Experiment

The measurements of the $pp \rightarrow ppK^+K^-$ reaction were performed with the internal experiment COSY-11 [30] at the COoler SYnchrotron COSY [31] in Jülich with a beam momenta of $p = 3.333 \text{ GeV}/c$ and $3.390 \text{ GeV}/c$ corresponding to excess energies of $Q = 10 \text{ MeV}$ and 28 MeV , respectively. Both energies are below the $\phi(1020)$ meson production threshold. The detector which is shown in figure 1 is designed as a magnetic spectrometer. Using a hydrogen

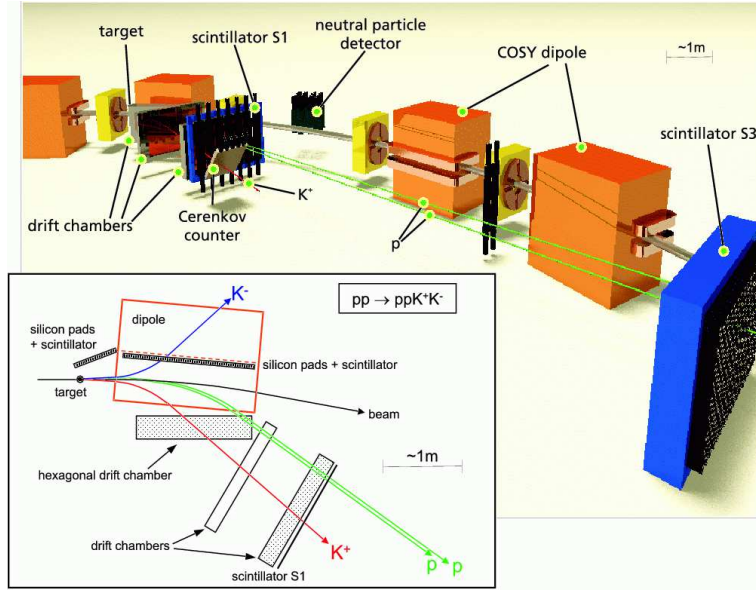


Fig. 1. The experiment COSY-11 with the main components. The overlaid box shows a schematic view for an exemplary event of the reaction channel $pp \rightarrow ppK^+K^-$. The sudden stop of the kaon track in the three dimensional picture indicates its decay.

cluster target [32] in front of one of the COSY dipole magnets, positively charged particles in the exit channel are bent more – compared to the remaining beam protons – towards the interior of the ring where they are detected in a set of three drift chambers [33]. Tracing back the reconstructed trajectories through the known magnetic field [34] to the interaction point allows for a

momentum determination. In combination with a subsequent time of flight measurement over a distance of 9.4 m between two scintillation hodoscopes S1 and S3, these particles are identified via their invariant masses. Due to the decay of the kaon, the probability that it reaches the stop counter S3 is in the order of a few percent. Therefore, an indirect reconstruction of the time of flight is used. After the determination of the two protons' four momenta in combination with the known length of their flight path from the target to the S1 detector, the time of the interaction is calculated. This time is then used as the start for the kaon's time of flight between the point of interaction and the crossing in the S1 scintillator in order to derive the four momentum of the K^+ .

Two additional detector components are mounted in front of the dipole magnet close to the target and inside the dipole gap both consisting of a scintillator and silicon pads. While the first is used to measure the coincident proton of the pp -elastic scattering, the array in the dipole gap serves to detect the K^- . The analysis for the reaction $pp \rightarrow ppK^+K^-$ proceeds in several steps. First, events with less than three reconstructed tracks are rejected. For the remaining data, figure 2 shows the squared invariant masses for those two tracks that could be assigned to a hit in the S3 scintillator. A clear separable peak for two protons is visible. With the described indirect method for the time of flight, the four momentum of the third positive particle is deduced. Figure 3(a) shows the squared mass of the third particle X^+ versus the missing mass of the three particle system assuming that X^+ is a kaon. The z-axis is in a logarithmic scale. Besides the huge horizontal pionic band there is a less pronounced band structure along the kaon mass. At the cross point of both green dashed lines (corresponding to the literature value of the charged kaon mass [35]) a separated group of events is visible.

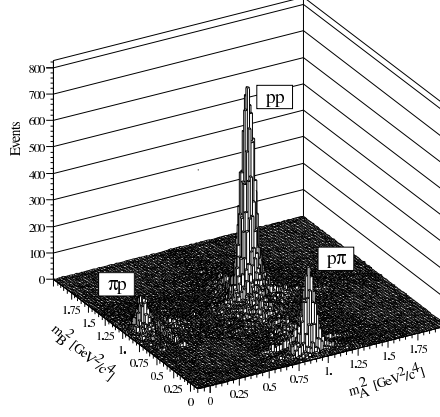


Fig. 2. Identification of the two protons via the squared invariant mass for events with three reconstructed tracks. Here, the two particles are encountered which reach the final scintillator S3.

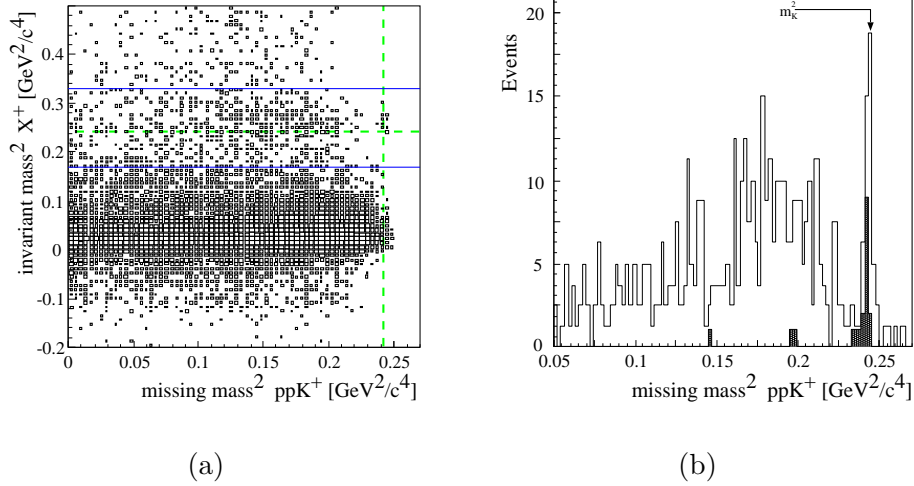


Fig. 3. a) Squared invariant mass of the third positive particle X versus the missing mass assuming $m_{X^+} = m_{K^+}$. The green dashed lines indicate the literature kaon mass. The z-axis is in logarithmic scale. b) Missing mass of the ppK^+ system for events in between the blue solid lines in the left plot. An additional request for hits of certain modules in the S1 scintillator was required. The shaded spectrum includes further cuts described in the text. It is worth noting that the missing mass resolution is less than the size of the bins.

The projection within a broad band around the kaon mass (horizontal blue solid lines in fig. 3(a)) is shown in figure 3(b). Here, additional cuts on the

segments in the S1 scintillator were applied since the protons are passing the detector closer to the beam pipe than the K^+ . These cuts were adjusted with Monte Carlo simulations for both energies separately. The missing mass spectrum (fig. 3(b)) shows a clear peak at the K^- mass and a broad physical background towards lower missing masses. The latter is understood mainly with the excited hyperon production $pp \rightarrow pK^+\Lambda(1405)/\Sigma(1385)$ where the second proton stems from the decay of the resonance. Additionally, pion production channels contribute where pions are misidentified as kaons [26].

A fit of the kaon peak with a Gaussian and a polynomial function describing the background results in a missing mass resolution of $\sigma_{MM} \approx 1 \text{ MeV}/c^2$ for both energies. Additional cuts using the detector mounted inside the dipole gap can be used to drastically reduce the background. The explicit procedure can be found in [26,29] and was performed to cross-check the signal resulting from the K^- production. The principle procedure is to calculate with the known K^- four momentum its expected hit position in the silicon pads inside the dipole gap and to compare it with the experimental location. While for real K^- events this should be the same, a background event does not show a correlation of these two values. The final and nearly background free missing mass spectrum is shown in figure 3(b) (shaded area). The loss of kaons due to its decay agrees perfectly with Monte Carlo studies. Nonetheless, the deduction of the total cross section is based on the non-shaded missing mass plotted in figure 3(b) due to the higher statistics for the kaon signal. The background contribution was extracted assuming a polynomial function to describe its shape and the signal to background ratio was 5.4 and 3.8 for $Q = 10 \text{ MeV}$ and 28 MeV , respectively.

3 Results

3.1 Luminosity and efficiency

The absolute normalization of the counting rate requires both the knowledge of the luminosity \mathcal{L} and the total detection efficiency \mathcal{E} including the geometrical acceptance of the detector and the reconstruction efficiency. For the determination of the luminosity, the elastic proton proton scattering is used. While one proton is registered in the main detector as presented above for the reaction products and therefore its four momentum is determined, the second proton is registered in the scintillator and silicon pads in front of the dipole magnet [36]. The differential counting rates are normalized to the EDDA data [37]. The determined integrated luminosity $\int \mathcal{L} dt$ is given in table 1, including statistical and systematical errors.

The total detection efficiency for the K^+K^- production reaction was investigated using Monte Carlo simulations based on the GEANT 3 code [38]. This software package has been designed to completely describe the response of the detector. It is important to mention that the COSY-11 results obtained so far at similar excess energies but in other reaction channels are in very good agreement with measurements at other laboratories. In particular, results of measurements at COSY-11 for the $pp \rightarrow pp\eta'$ reaction [39] with a beam momentum by only 1% lower to the one reported in the present article, are in excellent agreement with the results obtained at the SATURNE facility [40]. Using this software package, for each generated event a detection system response is calculated and the simulated data sample is analyzed with the same program which is used for the analysis of the experimental data. The to-

tal efficiency \mathcal{E} for the free reaction $pp \rightarrow ppK^+K^-$ including the pp final state interaction is listed in table 1. Here, the identification of two protons and a K^+ in selected segments of the S1 is required. The systematical error comprises the detection and reconstruction efficiencies, the decay of the kaon and the variance of the efficiency resulting from the uncertainty of the beam ($\Delta p/p \leq 10^{-3}$) that has been extracted to be in the order of 1-2 MeV/c [29]. Due to the scaling of the efficiency with $1/Q$, this translates to a variation of \mathcal{E} by 9% and 1% at $Q=10$ MeV and $Q=28$ MeV, respectively.

Furthermore, we included an estimate of the influence of higher partial wave contributions. From measurements at even higher excess energies [26] and the extracted angular spectra [29] there is no indication of a substantial contribution from higher partial waves. In consequence, the additional term for the systematical error of a few percent is rather overestimating and a conservative upper estimate.

The inclusion of the pp -FSI to the Monte-Carlo studies results in a relative change of \mathcal{E} by 10% [41,39]. Since the various descriptions for the pp -FSI differ from each other by only around 30%, the contribution to the relative systematic error of \mathcal{E} from the inaccuracy of the knowledge of the FSI is 3% (30% out of 10%). Possible influences stemming from the pK and KK FSI are negligible compared to the pp -FSI¹ and therefore were not included.

¹ For the pp -FSI the scattering length $a_{pp} = 7.8$ fm [42] is much larger compared to the one for the pK system (a_{pK}) being less than 1 fm. Since the FSI is in first order proportional to the squared scattering length this neglect is reasonable.

3.2 Total cross section

Using the knowledge of the integrated luminosity and the overall efficiency, the number of events registered for both excess energies can be transformed into a total cross section σ_{tot} . For both energies, we obtained the final results given in table 2, where the contributing systematical errors were added quadratically. The new results together with previous measurements are compiled in figure 4(a) together with some theoretical expectations.

It is obvious that at low excess energies the data points lie significantly above the expectations indicated by the different lines that are all normalized to the DISTO point at $Q = 114$ MeV. The reason for this choice is the fact that the effect of the nucleon-nucleon FSI diminishes with increasing excess energy since it significantly influences only that part of the phase space at which nucleons have small relative momenta. While this fraction stays constant, the full phase space volume V_{PS} grows rapidly: A change from $Q = 1$ MeV to $Q = 10$ MeV corresponds to a growth of V_{PS} by more than three orders of magnitude. As a result the S-wave pp -FSI is of less importance for higher excess energies where it affects a small fraction of the available phase space volume only [43]. Additionally, a possible contribution of higher partial waves

Table 1

The determined total integrated luminosity including statistical and systematical errors and the total detection efficiency for both Q values.

	$Q = 10$ MeV	$Q = 28$ MeV
$\int \mathcal{L} dt$ [pb ⁻¹]	$2.770 \pm 0.045 \pm 0.011$	$2.270 \pm 0.064 \pm 0.006$
\mathcal{E} [%]	1.238 ± 0.129	0.308 ± 0.027

Table 2

Total cross section for both Q values including statistical and systematical errors.

Q [MeV]	σ_{tot} [nb]
10	$0.787 \pm 0.178 \pm 0.082$
28	$4.285 \pm 0.977 \pm 0.374$

at $Q = 114$ MeV should even increase the total cross section at this energy. Therefore, their inclusion in the calculations would result in an even stronger discrepancy between the calculations and the data at low Q values.

The pure non-relativistic phase space (dashed line in fig. 4(a)) differs from the experimental data by two orders of magnitude at $Q = 10$ MeV and a factor of five to ten at $Q = 28$ MeV. In comparison to that, the inclusion of the pp -FSI (red solid line) by folding its parameterization known from the

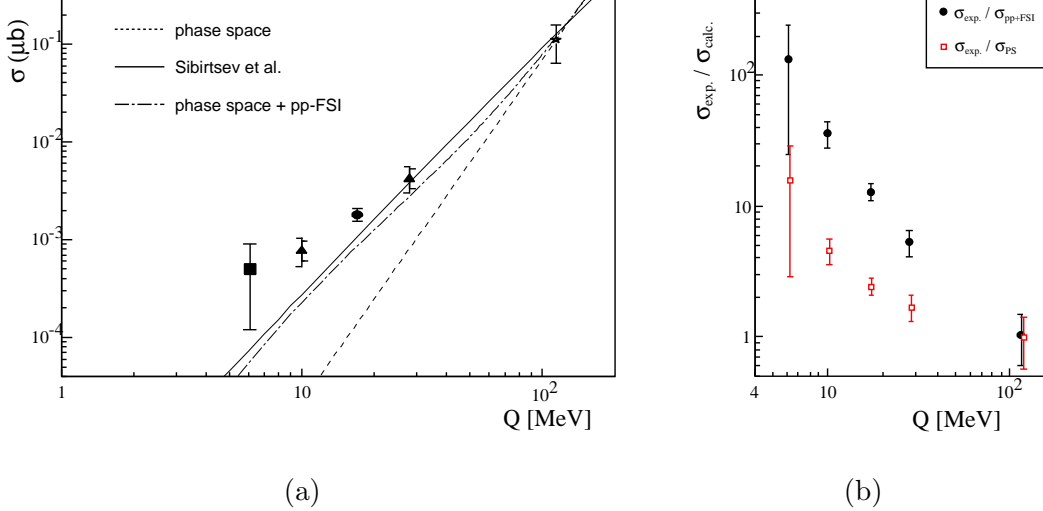


Fig. 4. a) Total cross section as a function of the excess energy Q for the reaction $pp \rightarrow ppK^+K^-$. The former experimental results are taken from [25,26,27] and shown together with the new results (triangles) for which data the statistical error (horizontal right markers) and the statistical plus systematic errors (horizontal left markers) are shown. b) Ratio of the experimental data σ_{exp} over the calculation for pure phase space and for the parametrization of the pp -FSI.

three body final state with the four body phase space is clearly closer to the experimental results but does not fully account for the difference². The solid line representing the calculation within a one-boson exchange model [44] reveals a similar discrepancy as the pp -FSI parameterization. This model includes an energy dependent scattering amplitude derived from the fit of the total cross sections in $K^\pm p \rightarrow K^\pm p$ [45] while the pp -FSI was not included, yet. Up to now, there is no full calculation available but the new data demand further theoretical efforts in order to give a complete picture of the K^+K^- production.

The enhancement of the total cross section at low energies could be partly induced by the opening of the neutral ($K^0\bar{K}^0$) kaon pair channel with a mass splitting compared to the charged (K^+K^-) kaon pairs of about 8 MeV. Since calculations show a substantial influence of the opening neutral channel on the $\pi\pi \rightarrow K^+K^-$ cross section (cf. figure 2 in reference [7]), an effect on the excitation function of the reaction $pp \rightarrow ppK^+K^-$ could be expected at low energies as well. A quantitative estimation of this effect has to be calculated within a complete coupled channel model taking into account this $K^+K^- \rightleftharpoons K^0\bar{K}^0$ transition. However, the kinematical situation of the four body final state is expected to strongly suppress the effect [46] compared to the two body final state $\pi\pi \rightarrow K^+K^-$.

² The parametrization presented differs from that in figure 6 of reference [26]. The reason is that the formula used in [26] was originally derived for the three body final state. Our new ansatz [29] avoids this approximation by splitting the integral over the four body phase space into two parts whereas one of them contains a three body subsystem for which the pp -FSI parametrization is known.

3.3 Differential spectra

The knowledge of the four momenta allows to investigate differential observables. Here, in particular the invariant mass of several subsystems can be exploited. For two particles i and j in the exit channel, the square of the invariant mass³ m_{ij}^2 is given by $m_{ij}^2 = (\mathbb{P}_i + \mathbb{P}_j)^2$ with \mathbb{P}_i being the four momentum of the particle i . The events for the following plots were chosen under the condition, that the missing mass m_X in figure 3(b) is within the region of the kaon ($0.235 \text{ GeV}^2/c^4 < m_X^2 < 0.25 \text{ GeV}^2/c^4$). Furthermore, the events were corrected by the detection efficiency and then normalised to the phase space distribution⁴. Generally for each mass bin a separate background subtraction should be performed in order to make a reliable interpretation. For high statistics this in fact has been done (e.g. in case of the $pp \rightarrow pp\eta$ [47]). For the present data, however, the background contribution is that small (as seen in figure 3(b)), that such a procedure could be avoided.

For a pure phase space distribution, the ratio $R_{K^+K^-}$ should be flat as it rather is in case of the K^+K^- system shown in figure 5(a) for both Q values. In a former publication [26] it has been shown, that a possible influence of the scalar resonances $a_0(980)/f_0(980)$ is not distinguishable from a pure s -wave distribution within the current statistics.

³ In case of m_{pK^+} or m_{pK^-} , for each event both protons are taken into account so that each invariant mass m_{pK} has two entries per event.

⁴ Therefore, instead of the mass spectrum m_{ij} we show the ratio $R_{ij} := \frac{dN}{dm_{ij}} / \frac{dN}{dm_{ij}^{PS}}$, where $\frac{dN}{dm_{ij}}$ is the number of events registered in a certain mass bin of the subsystem ij and $\frac{dN}{dm_{ij}^{PS}}$ is the number of accepted Monte Carlo events in the same mass bin generated with an underlying phase space distribution. Deviations from the phase space directly reflect into a non flat distribution of R_{ij} .

Figure 5(b) shows the double ratio $R := R_{pK^-}/R_{pK^+}$. The normalisation of the pK^- system to the pK^+ has the advantage, that any systematic errors from misunderstood inefficiency should in principle affect both systems in a similar way and therefore mainly cancel out. In consequence, since the interaction in the pK^+ system is known to be rather weak⁵, any non flat distribution in this ratio R might better indicate an interaction between the proton and the negative kaon than the pure spectrum of m_{pK^-} alone. There is a clear increase towards lower invariant masses in the double ratio R . This could result from the final state interaction of the two particles or partially be a reflection of the $\Lambda(1405)$ ⁶ or a mixture of both.

The shown distributions might trigger further investigations with improved statistics with the new installation of the WASA detector [48,49] which combines a large acceptance of nearly 4π with the simultaneous detection of charged and neutral particles.

4 Summary

The COSY-11 collaboration has extended its studies on the elementary K^- production by measuring the reaction $pp \rightarrow ppK^+K^-$ at excess energies of $Q = 10 \text{ MeV}$ and 28 MeV resulting in total cross sections exceeding the expectations for a pure phase space drastically. The measurement is based on a

⁵ The experimental distribution for this subsystem is indeed within the error bars not deviating from the pure phase space (similar like in the case of the K^+K^- system in figure 5(a)).

⁶ The $\Sigma(1385)$ resonance certainly will influence this system as well. However, due to it's lower mass and slightly smaller width [35], it's contribution should be less significant than that of the $\Lambda(1405)$.

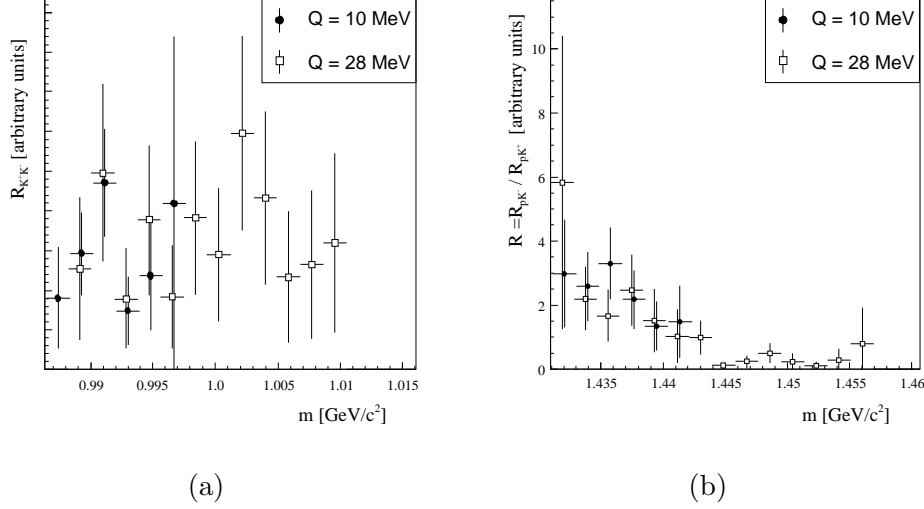


Fig. 5. a) Invariant mass m_{K+K-} for both excess energies normalised to the accepted MC events generated with a phase space distribution. b) Invariant mass for the system pK^- divided by that for the pK^+ system. For a better clearness the data points at $Q = 10$ MeV were slightly shifted right for both pictures.

kinematically complete reconstruction of the positively charged ejectiles while the negative kaon is identified via the missing mass. An absolute normalization of the counting rate is achieved via a simultaneous measurement of the pp elastic scattering.

The new results for the total cross section in the reaction $pp \rightarrow ppK^+K^-$ are clearly showing that towards the lower Q values the data are exceeding any expectations both from pure phase space with and without the pp FSI and a calculation within a meson exchange model. To further study the strength of the enhancement of the total cross section at low Q values, the COSY-11 collaboration will remeasure the data point at $Q = 6$ MeV [50] in order to significantly reduce the statistical error.

Within the limited statistics the differential m_{pK-} distribution normalised to the pK^+ system shows a pK^- interaction which might have a connection to the $\Lambda(1405)$. It is too early to extract quantitative coupling strengths information from the present data on the hyperon resonances $\Sigma(1385)$ and $\Lambda(1405)$

where especially the structure of the latter one is under discussion. But the present data clearly demonstrate the sensitivity in this ppK^+K^- final state to the KN interaction which is an important ingredient in the interaction of the $\Lambda(1405)$ as a bound KN system.

5 Acknowledgments

We would like to thank J. Haidenbauer, C. Hanhart, and A. Sibirtsev for helpful discussions on theoretical questions. This work has been supported by the European Community - Access to Research Infrastructure action of the Improving Human Potential Programme, by the FFE grants (41266606 and 41266654) from the Research Center Jülich, by the DAAD Exchange Programme (PPP-Polen), by the Polish State Committee for Scientific Research (grant No. PB1060/P03/2004/26), and by the RII3/CT/2004/506078 - Hadron Physics-Activity -N4:EtaMesonNet.

References

- [1] D. Morgan, M. R. Pennington, New data on the $K\bar{K}$ threshold region and the nature of the $f_0(S^*)$, Phys. Rev. D 48 (1993) 1185–1204.
- [2] R. L. Jaffe, Multiquark hadrons. 1. Phenomenology of $Q^2\bar{Q}^2$ mesons, Phys. Rev. D 15 (1977) 267.
- [3] J. D. Weinstein, N. Isgur, K anti-K molecules, Phys. Rev. D 41 (1990) 2236–2257.
- [4] D. Lohse, J. W. Durso, K. Holinde, J. Speth, Meson exchange model for pseudoscalar meson meson scattering, Nucl. Phys. A 516 (1990) 513–548.

- [5] E. Van Beveren, et al., A low lying scalar meson nonet in a unitarized meson model, Z. Phys. C 30 (1986) 615–620.
- [6] R. L. Jaffe, K. Johnson, Unconventional states of confined quarks and gluons, Phys. Lett. B 60 (1976) 201.
- [7] O. Krehl, R. Rapp, J. Speth, Meson meson scattering: $K\bar{K}$ thresholds and $f_0(980) - a_0(980)$ mixing, Phys. Lett. B 390 (1997) 23–28.
- [8] N. Kaiser, P. B. Siegel, W. Weise, Chiral dynamics and the low-energy kaon - nucleon interaction, Nucl. Phys. A 594 (1995) 325–345.
- [9] J. D. Davies, et al., Observation of kaonic hydrogen atom x-rays, Phys. Lett. B 83 (1979) 55–58.
- [10] M. Izycki, et al., Results of the search for K series x-rays from kaonic hydrogen, Z. Phys. A 297 (1980) 11–15.
- [11] P. M. Bird, et al., Kaonic hydrogen atom x-rays, Nucl. Phys. A 404 (1983) 482–494.
- [12] T. M. Ito, et al., Observation of kaonic hydrogen atom x rays, Phys. Rev. C 58 (1998) 2366–2382.
- [13] C. Guaraldo, et al., First results on kaonic hydrogen from the DEAR experiment, Eur. Phys. J. A S19 (2004) 185–188.
- [14] M. Cargnelli, et al., DEAR - Kaonic Hydrogen: First Results, in: J. Gasser, A. Rusetsky, J. Schacher (Eds.), Proceedings of the workshop on Hadronic Atoms, 2004, p. 33.
- [15] U. G. Meissner, U. Raha, A. Rusetsky, Spectrum and decays of kaonic hydrogen, Eur. Phys. J. C 35 (2004) 349–357.
- [16] P. Senger, Strange mesons as a probe for dense nuclear matter, Prog. Part. Nucl. Phys. 42 (1999) 209–219.

- [17] G. E. Brown, H. Bethe, A Scenario for a large number of low mass black holes in the galaxy, *Astrophys. J.* 423 (1994) 659.
- [18] T. Roth, M. Buballa, J. Wambach, Medium modifications of antikaons in dense matter, *Phys. Lett.*
- [19] J. T. Balewski, et al., Λ -hyperon production via the $pp \rightarrow pK^+\Lambda$ reaction 2 MeV above threshold, *Phys. Lett. B* 388 (1996) 859–865.
- [20] R. Bilger, et al., Strangeness production in the reaction $pp \rightarrow K^+\Lambda p$ in the threshold region, *Phys. Lett. B* 420 (1998) 217–224.
- [21] J. T. Balewski, et al., Total cross section of the reaction $pp \rightarrow pK^+\Lambda$ close to threshold, *Phys. Lett. B* 420 (1998) 211–216.
- [22] S. Sewerin, et al., Comparison of Λ and Σ^0 threshold production in proton proton collisions, *Phys. Rev. Lett.* 83 (1999) 682–685.
- [23] P. Kowina, et al., Energy dependence of the Lambda/Sigma0 production cross section ratio in pp interactions, *Eur. Phys. J. A* 22 (2004) 293–299.
- [24] T. Rożek, Threshold hyperon production in proton-proton collisions at COSY-11, Dissertation in preparation.
- [25] M. Wolke, Schwellennahe assoziierte Strangeness-Erzeugung in der Reaktion $pp \rightarrow ppK^+K^-$ am Experiment COSY-11, Dissertation, Westfälische Wilhelms-Universität Münster, IKP Jül-3532 (1997).
- [26] C. Quentmeier, et al., Near threshold K^+K^- meson-pair production in proton proton collisions, *Phys. Lett. B* 515 (2001) 276–282.
- [27] F. Balestra, et al., Phi and omega meson production in pp reactions at $p(\text{lab}) = 3.67 \text{ GeV}/c$, *Phys. Rev. C* 63 (2001) 024004.
- [28] P. Moskal, M. Wolke, A. Khoukaz, W. Oelert, Close-to-threshold meson production in hadronic interactions, *Prog. Part. Nucl. Phys.* 49 (2002) 1.

- [29] P. Winter, Schwellennahe Kaonenproduktion im Proton-Proton Stoß am Experiment COSY-11, Dissertation, Rheinische Friedrich-Wilhelms-Universität Bonn, IKP Jül-4177 (2005).
- [30] S. Brauksiepe, et al., An internal experimental facility for threshold measurements, Nucl. Instr. & Meth. A 376 (1996) 397–410.
- [31] R. Maier, Cooler synchrotron COSY - performance and perspectives, Nucl. Instr. & Meth. A 390 (1997) 1–8.
- [32] H. Dombrowski, et al., The Münster cluster target for internal storage ring experiments, Nucl. Instr. & Meth. A 386 (1997) 228–234.
- [33] J. Smyrski, et al., Drift chamber with a c-shaped frame, Nucl. Instr. & Meth. A 541 (2005) 574–582.
- [34] J. Smyrski, Three Dimensional Magnetic Field in the COSY dipole magnet, Annual Report 1996 Jül-3365, IKP, FZ Jülich (1997).
- [35] S. Eidelman, et al., Review of particle physics, Phys. Lett. B 592 (2004) 1.
- [36] P. Moskal, et al., Monitoring of the accelerator beam distributions for internal target facilities, Nucl. Instr. & Meth. A 466 (2001) 448–455.
- [37] D. Albers, et al., Proton-Proton Elastic Scattering Excitation Functions at Intermediate Energies, Phys. Rev. Lett. 78 (1997) 1652–1655.
- [38] GEANT-Detector Description and Simulation Tool, CERN Program Library Long Writeup W5013, CERN, 1211 Geneva 23, Switzerland (1993).
- [39] P. Moskal, et al., Energy dependence of the near-threshold total cross-section for the $pp \rightarrow pp\eta'$ reaction, Phys. Lett. B 474 (2000) 416–422.
- [40] F. Hibou, et al., Comparison of η and η' production in the $pp \rightarrow pp\eta(\eta')$ reactions near threshold, Phys. Lett. B 438 (1998) 41–46.

- [41] P. Moskal, et al., S-wave η' proton FSI: Phenomenological analysis of near-threshold production of π^0 , η , and η' mesons in proton proton collisions, Phys. Lett. B 482 (2000) 356–362.
- [42] J. P. Naisse, On precision analyses of the low-energy pp data, Nucl. Phys. A 278 (1977) 506–524.
- [43] P. Moskal, Hadronic interaction of η and η' mesons with protons, Jagiellonian University Press, Cracow, 2004, ISBN 83-233-1889-1, hep-ph/0408162.
- [44] A. Sibirtsev, W. Cassing, C. M. Ko, Antikaon production in nucleon nucleon reactions near threshold, Z. Phys. A 358 (1997) 101–106.
- [45] A. Baldini, V. Flaminio, W. G. Moorhead, D. R. O. Morrison, H. Schopper, Total cross-sections for reactions of high-energy particles, Vol. I/12 of Landolt-Börnstein, New Series, Springer, Berlin, 1988.
- [46] J. Haidenbauer, Private communication, Institut für theoretische Kernphysik, Forschungszentrum Jülich (August 2005).
- [47] P. Moskal, et al., Experimental study of $pp\eta$ dynamics in the $pp \rightarrow pp\eta$ reaction, Phys. Rev. C 69 (2004) 025203.
- [48] J. Zabierowski, et al., The CELSIUS/WASA detector facility, Phys. Scripta T 99 (2002) 159–168.
- [49] H.-H. Adam, et al., Proposal for the Wide Angle Shower Apparatus (WASA) at COSY-Jülich - 'WASA at COSY'.
- [50] P. Winter, M. Siemaszko, Energy Dependence of the $pp \rightarrow ppK^+K^-$ Total Cross Section Close to Threshold, IKP-KFA, COSY Proposal No. 61.4 (November 2004).